### A COMPARATIVE GUIDE

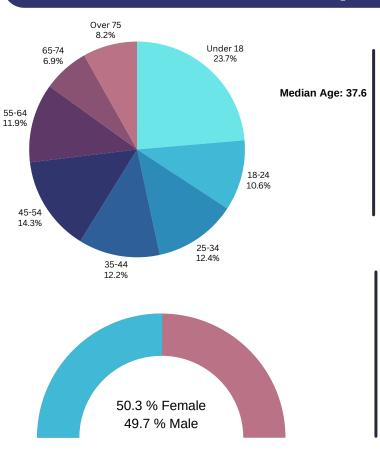


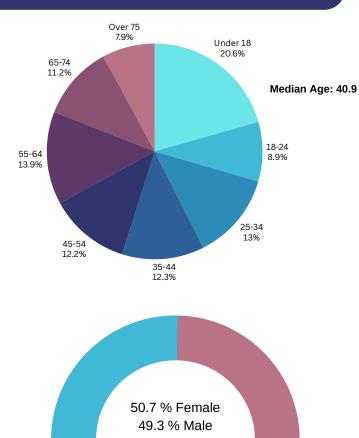


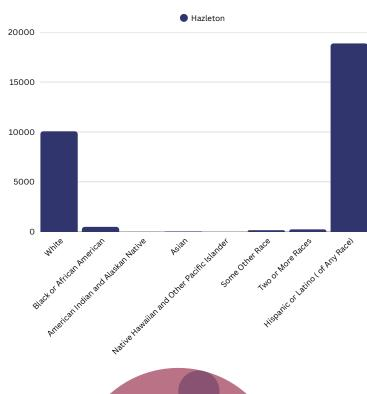
# Pennsylvania

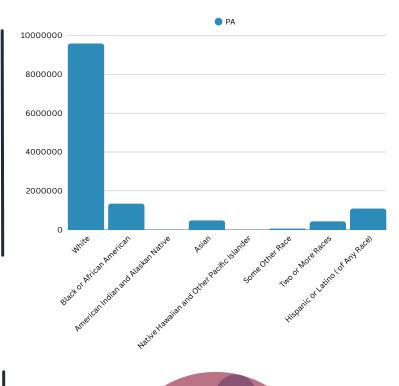
DEMOGRAPHICS

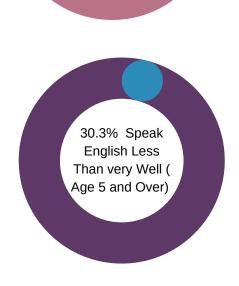




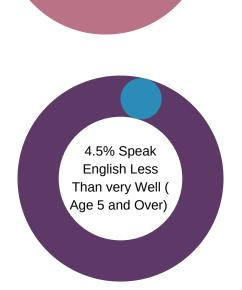








37.0% Foreign Born



7.4% Foreign Born

#### **Economic**

Median Household Income: \$48,592

Per Capita Income: \$28,121

Median Household Income: \$76,081

Per Capita Income: \$43,104

Source: Lightcast, 2025

Labor Force participation rate and size (civilian population age 16 and over): 14,394

Average Labor Force participation rate (age 25-54): 81.6%

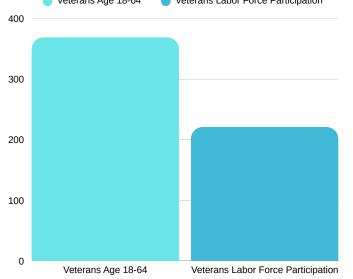
Labor Force participation rate and size (civilian population age 16 and over): 6,674,961

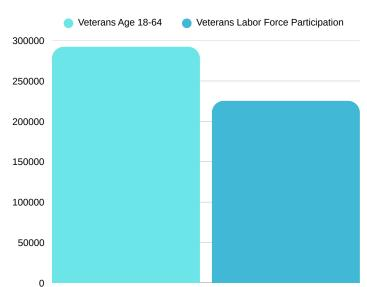
Average Labor Force participation rate (age 25-54): 84.4%

**Armed Forces Labor Force: 9,390** 

**Armed Forces Labor Force: 42** 







Veterans Age 18-64

Mean Commute Time: 21.8 Minutes

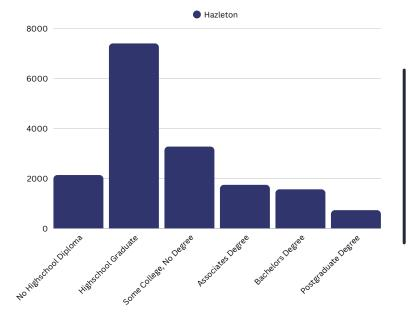
0.9% Travel Via Public Transportation Mean Commute Time: 26.6 Minutes

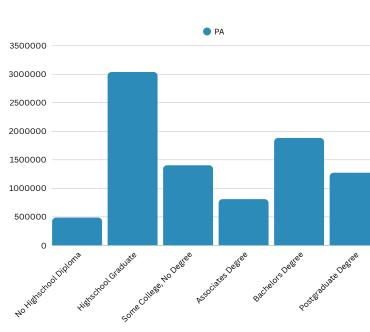
Veterans Labor Force Participation

1.9% Travel Via Public Transportation



## **Educational Attainment (Age 25-64)**





#### Housing

**Total Housing Units: 12,681** 

Median House Value (of owneroccupied units): \$129,000

Homeowner Vacancy: 1,124

Renter-Occupied Housing Units (% of Occupied Units): 16.7%

Occupied Housing Units with No Vehicle Available (% of Occupied Units): 1,925



**Total Housing Units: 5,779,663** 

Median House Value (of owneroccupied units): \$240,500

**Homeowner Vacancy: 544,324** 

Renter-Occupied Housing Units (% of Occupied Units): 30.7%

Occupied Housing Units with No Vehicle Available (% of Occupied Units): 547,253

Source: Lightcast, 2025

#### **Social**

Poverty Level (of all people): 27%

Households Receiving Food Stamps/SNAP: 3,420

**Disconnected Youth: 119** 

Children in Single Parent Families: 3,847

Uninsured: 4,589

With a Disability, Age 18-64: ND

With a Disability, Age 18-64, Labor Force Participation Rate and Size: ND

Poverty Level (of all people): 11.8%

**Households Receiving Food** 

**Stamps/SNAP: 734,855** 

Disconnected Youth: 28,034

Children in Single Parent Families:

897,765

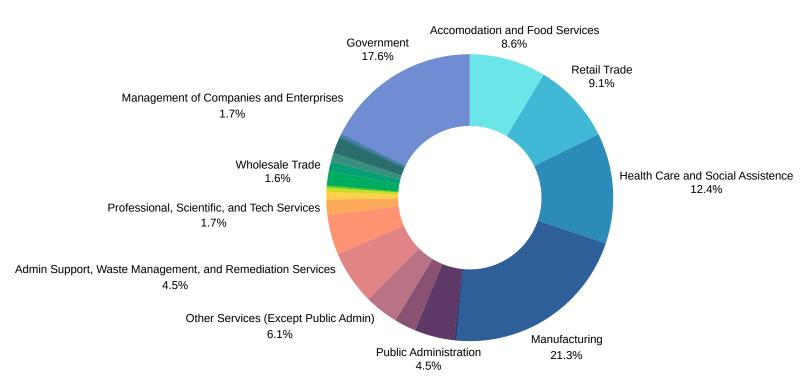
Uninsured: 715,495

With a Disability, Age 18-64: 905,409

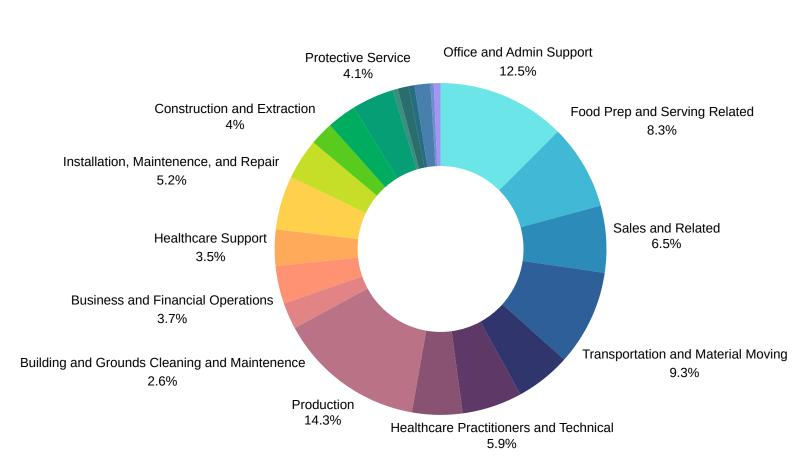
With a Disability, Age 18-64, Labor Force Participation Rate and Size: 426,719



## Distribution of Employment by Industry



## Occupation by Employment



Source: Lightcast, 2025