#### A COMPARATIVE GUIDE

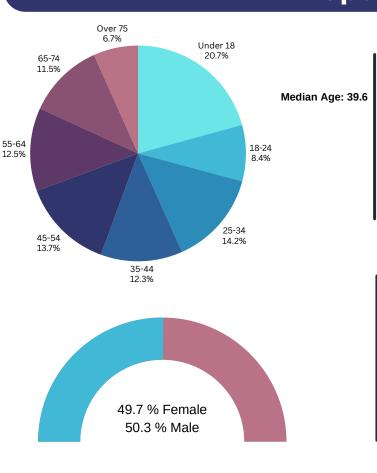
#### Nanticoke DEMOGRAPHICS

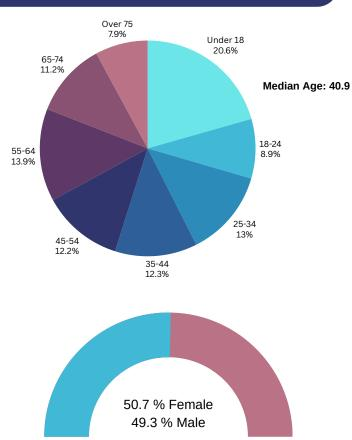


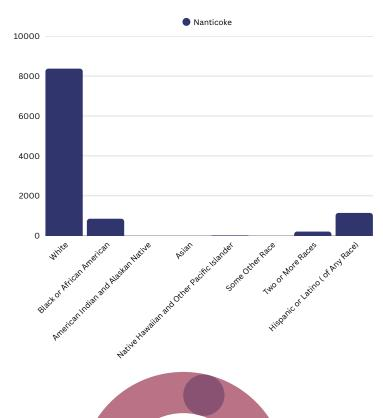
# Pennsylvania

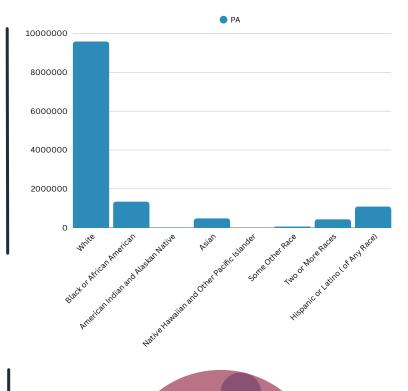
DEMOGRAPHICS

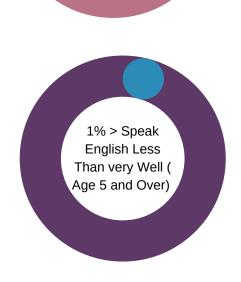
# **Population**











2.8% Foreign Born



7.4% Foreign Born

## Economic

Median Household Income: \$60,340

Per Capita Income: \$29,889

Median Household Income: \$76,081

Per Capita Income: \$43,104

Source: Lightcast, 2025

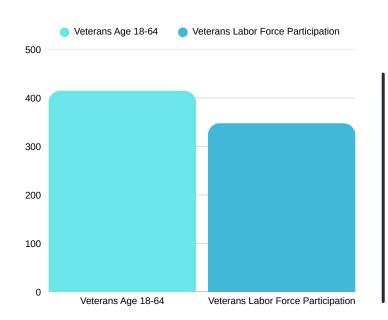
Labor Force participation rate and size (civilian population age 16 and over): 5,225

Average Labor Force participation rate (age 25-54): 80.4%

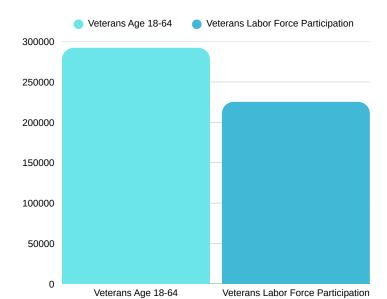
Labor Force participation rate and size (civilian population age 16 and over): 6,674,961

Average Labor Force participation rate (age 25-54): 84.4%

**Armed Forces Labor Force: 71** 



Armed Forces Labor Force: 9,390



Mean Commute Time: 20.6 Minutes

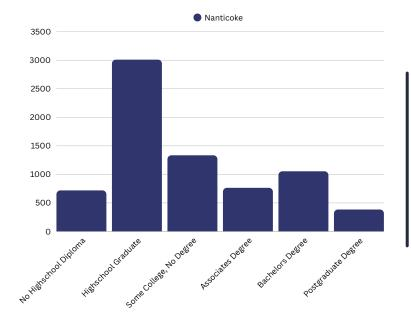
Minutes

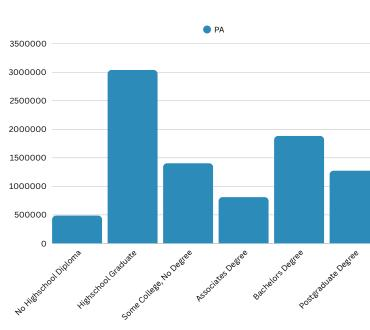
0.4% Travel Via Public Transportation Mean Commute Time: 26.6
Minutes

1.9% Travel Via Public Transportation



## **Educational Attainment (Age 25-64)**





#### Housing

**Total Housing Units: 5,109** 

Median House Value (of owner-occupied units): \$103,800

**Homeowner Vacancy: 749** 

Renter-Occupied Housing Units (% of Occupied Units): 41.7%

Occupied Housing Units with No Vehicle Available (% of Occupied Units): 447



**Total Housing Units: 5,779,663** 

Median House Value (of owner-occupied units): \$240,500

**Homeowner Vacancy: 544,324** 

Renter-Occupied Housing Units (% of Occupied Units): 30.7%

Occupied Housing Units with No Vehicle Available (% of Occupied Units): 547,253

Source: Lightcast, 2025

#### **Social**

Poverty Level (of all people): 18%

Households Receiving Food Stamps/SNAP: 1,271

**Disconnected Youth: 9** 

**Children in Single Parent Families: ND** 

Uninsured: 384

With a Disability, Age 18-64: ND

With a Disability, Age 18-64, Labor Force Participation Rate and Size: ND

Poverty Level (of all people): 11.8%

**Households Receiving Food** 

**Stamps/SNAP: 734,855** 

Disconnected Youth: 28,034

**Children in Single Parent Families:** 

897,765

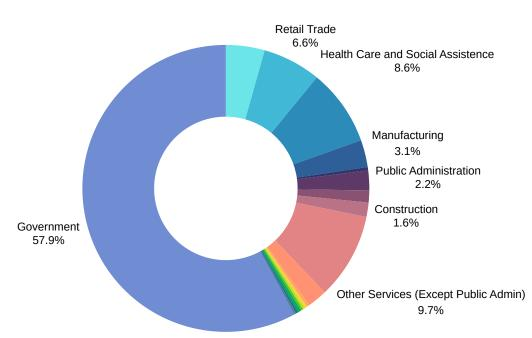
**Uninsured: 715,495** 

With a Disability, Age 18-64: 905,409

With a Disability, Age 18-64, Labor Force Participation Rate and Size: 426,719

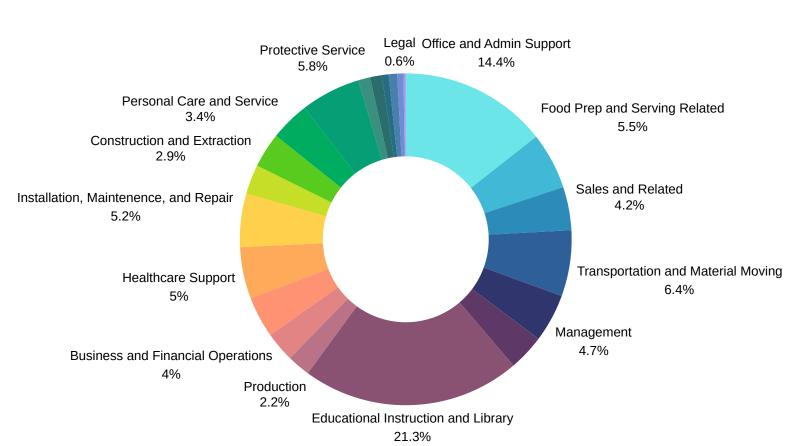


#### Distribution of Employment by Industry



Admin Support, Waste Management, and Remediation Services 2.2%

# Occupation by Employment



Source: Lightcast, 2025