## A COMPARATIVE GUIDE

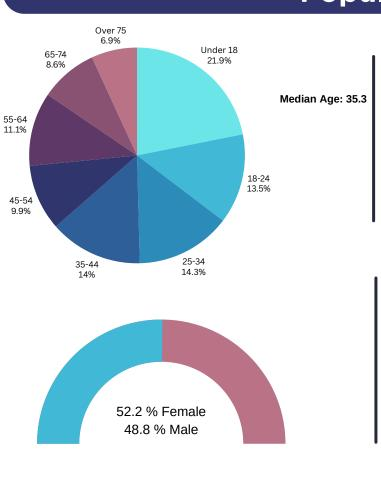
# Wilkes-Barre DEMOGRAPHICS

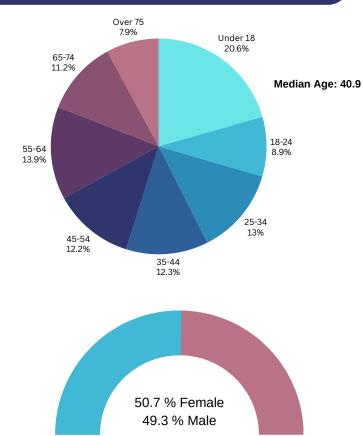


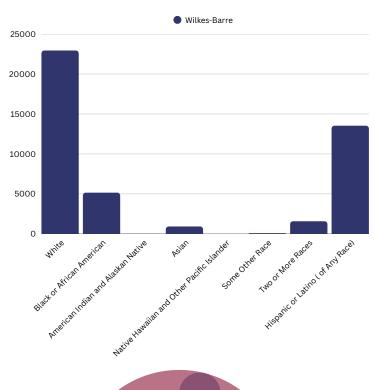
## Pennsylvania

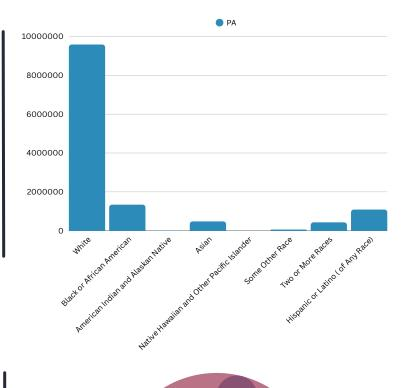
DEMOGRAPHICS

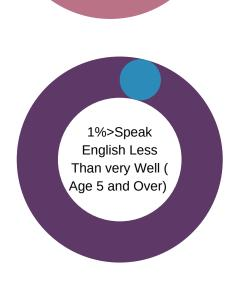
## **Population**



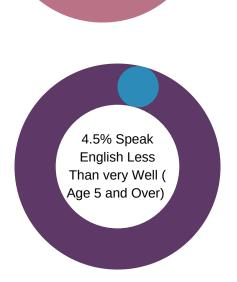








15.1% Foreign Born



7.4% Foreign Born

#### **Economic**

Median Household Income: \$47,970

Per Capita Income: \$25,581

Median Household Income: \$76,081

Per Capita Income: \$43,104

Source: Lightcast, 2025

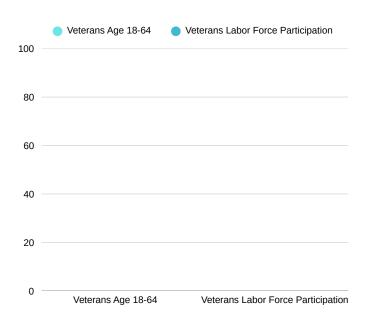
Labor Force participation rate and size (civilian population age 16 and over): 21,210

Average Labor Force participation rate (age 25-54): ND

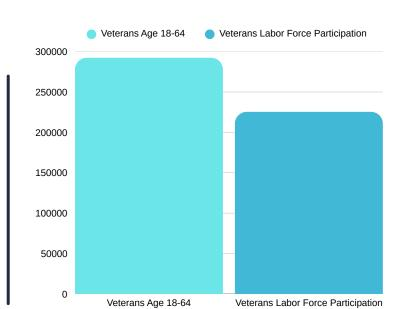
Labor Force participation rate and size (civilian population age 16 and over): 6,674,961

Average Labor Force participation rate (age 25-54): 84.4%

**Armed Forces Labor Force: ND** 



**Armed Forces Labor Force: 9,390** 



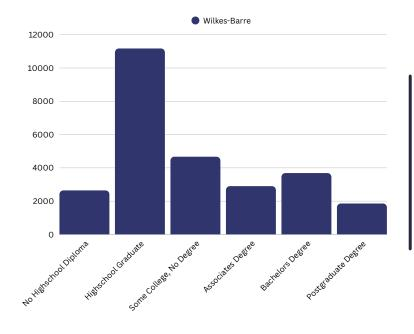
**Mean Commute Time: 20 Minutes** 

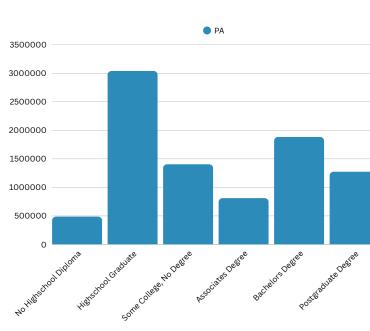
1.0% Travel Via Public Transportation Mean Commute Time: 26.6
Minutes

1.9% Travel Via Public Transportation



## **Educational Attainment (Age 25-64)**





#### Housing

**Total Housing Units: 19,993** 

Median House Value (of owneroccupied units): \$180,800

**Homeowner Vacancy: 3,283** 

Renter-Occupied Housing Units (% of Occupied Units): 51.1%

Occupied Housing Units with No Vehicle Available (% of Occupied Units): 3,015



**Total Housing Units: 5,779,663** 

Median House Value (of owneroccupied units): \$240,500

**Homeowner Vacancy: 544,324** 

Renter-Occupied Housing Units (% of Occupied Units): 30.7%

Occupied Housing Units with No Vehicle Available (% of Occupied Units): 547,253

Source: Lightcast, 2025

#### **Social**

Poverty Level (of all people): 21%

Households Receiving Food Stamps/SNAP: 4,598

**Disconnected Youth: 344** 

Children in Single Parent Families: 5,910

Uninsured: 3,527

With a Disability, Age 18-64: ND

With a Disability, Age 18-64, Labor Force Participation Rate and Size: ND

Poverty Level (of all people): 11.8%

**Households Receiving Food** 

Stamps/SNAP: 734,855

Disconnected Youth: 28,034

Children in Single Parent Families:

897,765

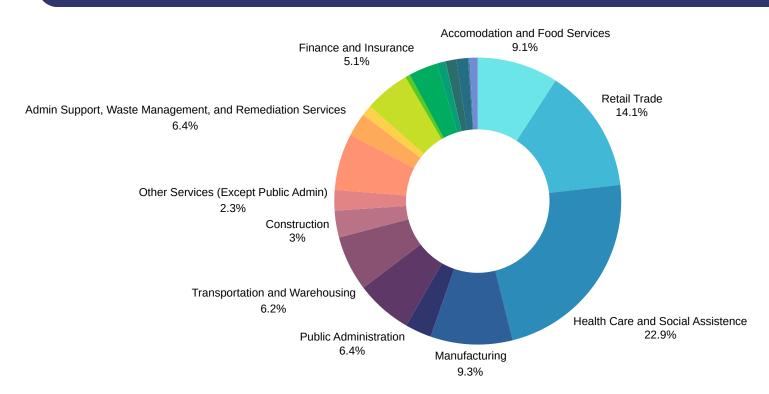
Uninsured: 715,495

With a Disability, Age 18-64: 905,409

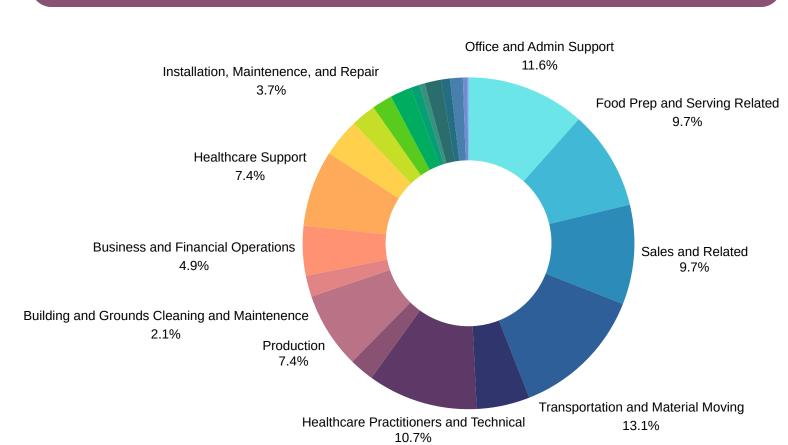
With a Disability, Age 18-64, Labor Force Participation Rate and Size: 426,719



## **Distribution of Employment by Industry**



## **Occupation by Employment**



Source: Lightcast, 2025